

### **AREA OF THE FORMER TEXTILE FACTORY** BRNĚNEC, DISTRICT SVITAVY, PARDUBICE REGION, CZECH REPUBLIC

Löw-Beer & Schindler Foundation



# A unique place where several powerful historical stories come together.



# \* Brněnec - historical centre \* Factory - history \* Factory - present \* Factory - future



# Brnénec - basic information

- south-eastern border of the Pardubice Region.
- \* Location: Brněnec is located approximately 15 km northeast of the town of Svitavy.
- commute to nearby towns for work.
- Brněnec offer opportunities for hiking, cycling and trips into the countryside.

\* Brněnec - basic informationThe village of Brněnec is located in the Svitavy district, on the

Geographically, the village is situated in a slightly undulating landscape between the hills of the Svitava Upland and the Žďár Hills. The surrounding landscape is characterised by agricultural land, forests and small ponds. The Svitava River and the Bělský Brook flow through the village.

\* Demography. It is a smaller village with a predominantly rural character. Most of the inhabitants

\* Brněnec is located in the Svitavy district, which is part of the Pardubice Region. This region is known for its natural beauty, historical monuments and cultural traditions. The surroundings of



### Transport situation

- \* Road transport:
- connects Brno with the Pardubice Region and continues on to Poland.
- \* Public transport:
- districts of Svitavy and Blansko.
- \* Train connection:
- train stop directly in Brno.

\* Brněnec is accessible by road 43/E461, which passes through the village. This road

\* The bus line provides direct connection with the surrounding villages and towns in the

\* The nearest railway station is located in Březová nad Svitavou, 1 km away. There is a



# Factory - history

- \* The Löw-Beer family factory was founded in the 19th century and its main focus was on the production of textile.
- the Czech Republic. Their textile factory became one of the largest employers in the region.
- production and innovative technologies.
- Brno and the region. It employed many people and brought economic growth to the area.
- under new management.

\* The Löw-Beer family was of Jewish origin and was one of the most important business families in

\* The Löw-Beer family factory in Brno specialised in the production of woollen fabrics. It also focused on the production of clothing and fabrics for the clothing industry. It was known for its quality

\* During its existence, the Löw-Beer family factory prospered and contributed to the development of

\* After the Second World War, Czechoslovakia nationalised private enterprises, including the Löw-Beer family factory. The factory was incorporated into a state enterprise and continued its activities



# Factory - history

- \* Továrna byla v provozu až do roku 2010
- \* V době největšího rozmachu v 80 a 90 letech zde pracovalo až 1600 lidí ze širokého okolí
- \* Na provoz továrny byly navázány další služby, dThe factory was in operation until 2010
- \* At its peak in the 80s and 90s, up to 1,600 people from the surrounding area worked there
- \* Other services, transport services, housing development etc. were linked to the operation of the factory.opravní obslužnost, výstavba bydlení atd.



### Factory - present

- Bárta s.r.o.
- and trees. Without any ecological burden.

\* The factory is historically divided into two units separated by a road and a river. The northern part includes the still standing buildings - two of them are listed. There is also a former spinning mill hall, warehouse halls and administrative buildings. The area is mostly owned by the Archa Foundation and some of the land and halls are owned by Auto

\* The southern part consists of completely demolished buildings, the last two standing. The main one is the working villa of the Löw-Beer family near the bridge in the southern part. The area is full of castle rubble



# Factory - the future

- legacy of the Oskar Schindler camp, as well as to create a museum region
- \* At the same time, there is an effort to preserve the former halls in the for small tradespeople and businesses in the region
- housing, supplemented by services and housing for young families.

\* The vision is to create a dignified memorial to the survivors and preserve the describing the history of the Low-Beer family and textile production in the

northern part of the site and create a business hub and educational space

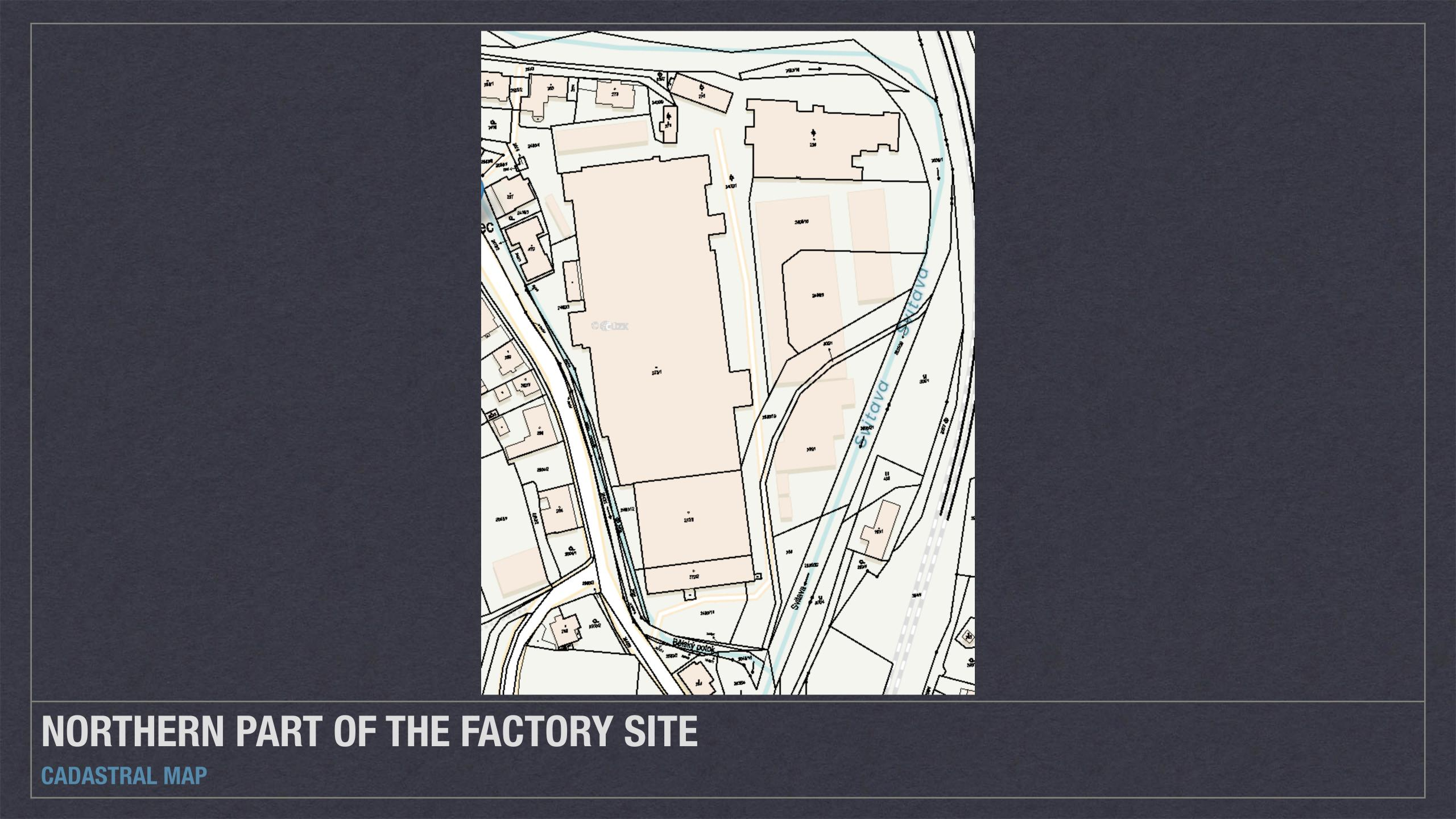
\* Then to create a new village centre in the southern part of the site with an emphasis on linking the other part of the site. Focus primarily on senior



### NORTHERN PART OF THE FACTORY SITE








 Schindler's Ark Building 2 German garrison building Oskar and Emily Schindler's office building 4 The area of the former camp Former factory hall - spinning plant Warehouse hall and administrative building

### **NORTHERN PART OF THE FACTORY SITE PLAN OF BUILDINGS**






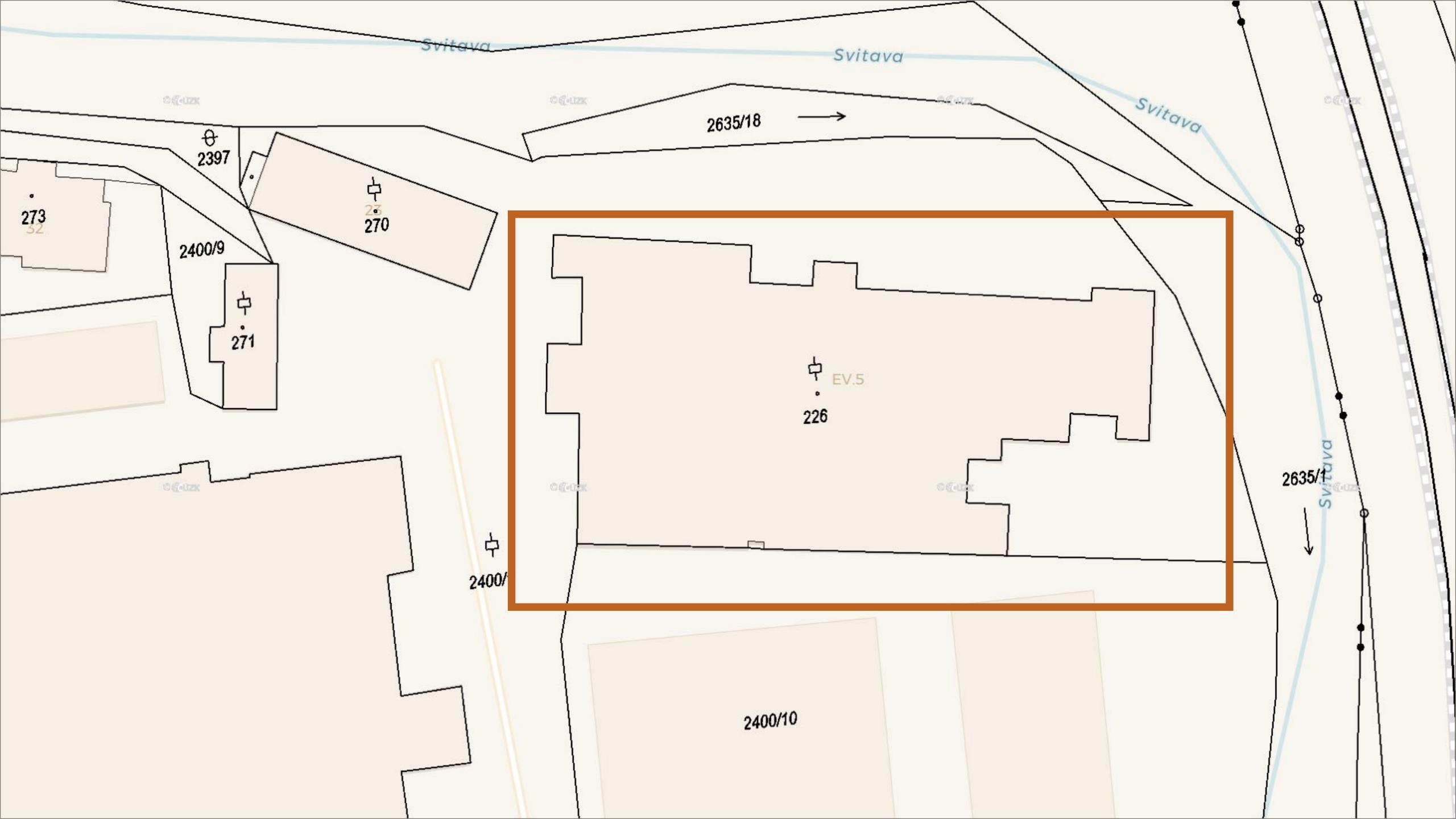




### SCHINDLER'S ARK BUILDING – A CULTURAL MONUMENT CADASTRAL AREA: BRNĚNEC, PARCEL NUMBER: ST. 226, LV NUMBER: 450 AREA: 2331












### **INTERIOR**









### **CADASTRAL AREA: BRNĚNEC**



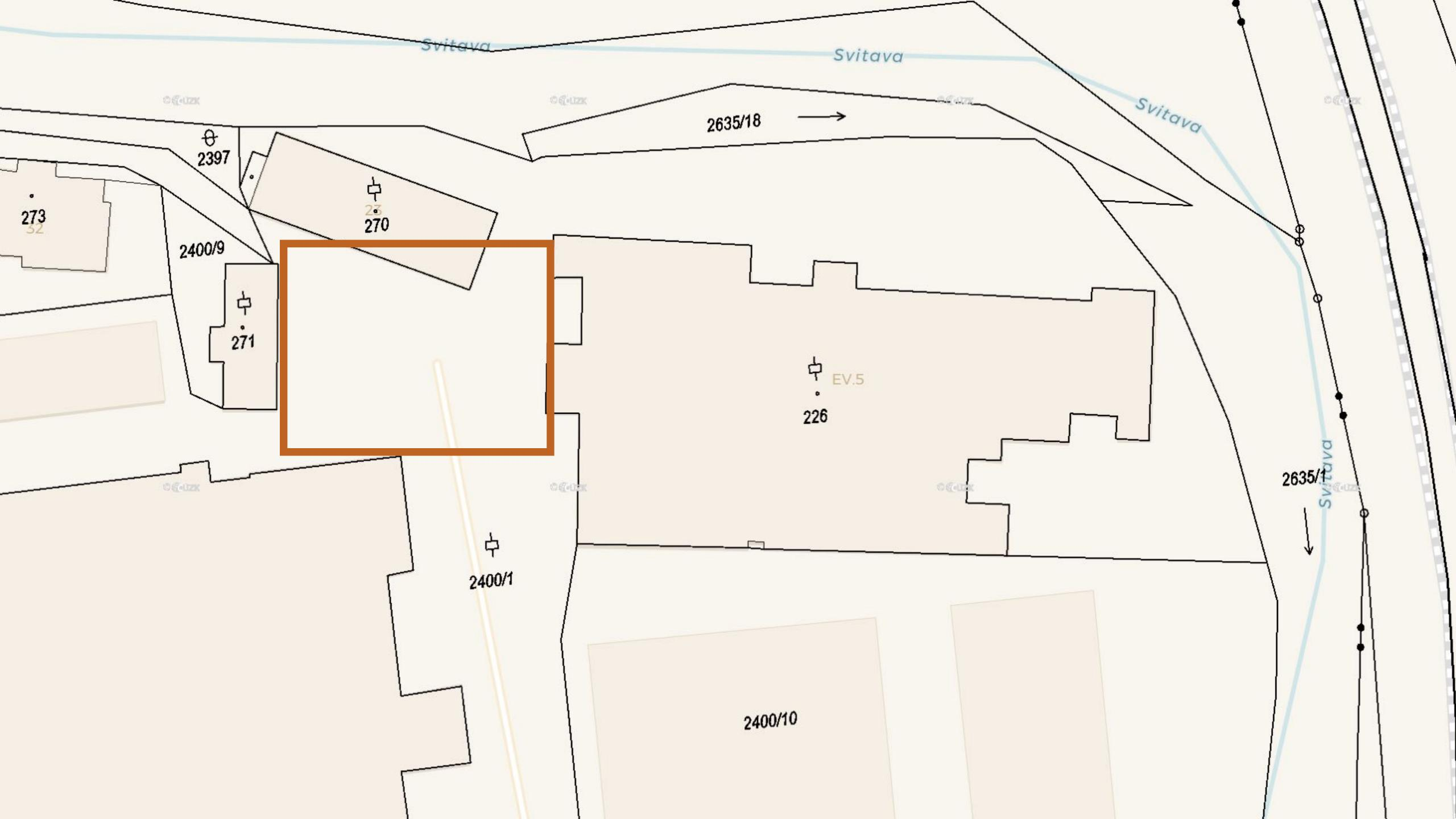


### **AREA OF THE FORMER CAMP - CULTURAL MONUMEN** CADASTRAL AREA: BRNĚNEC



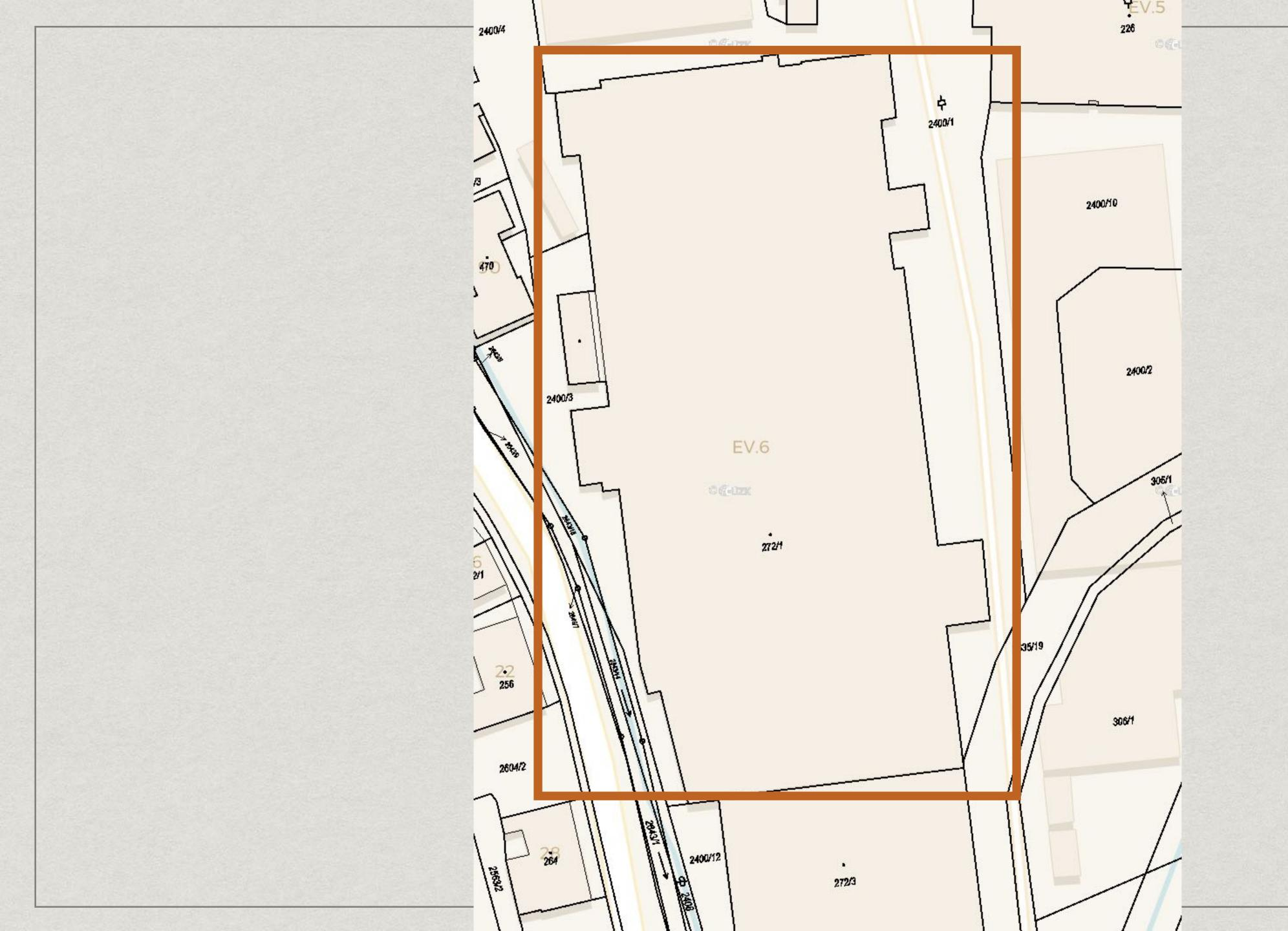















### THE SOUTHERN PART OF THE FACTORY SITE

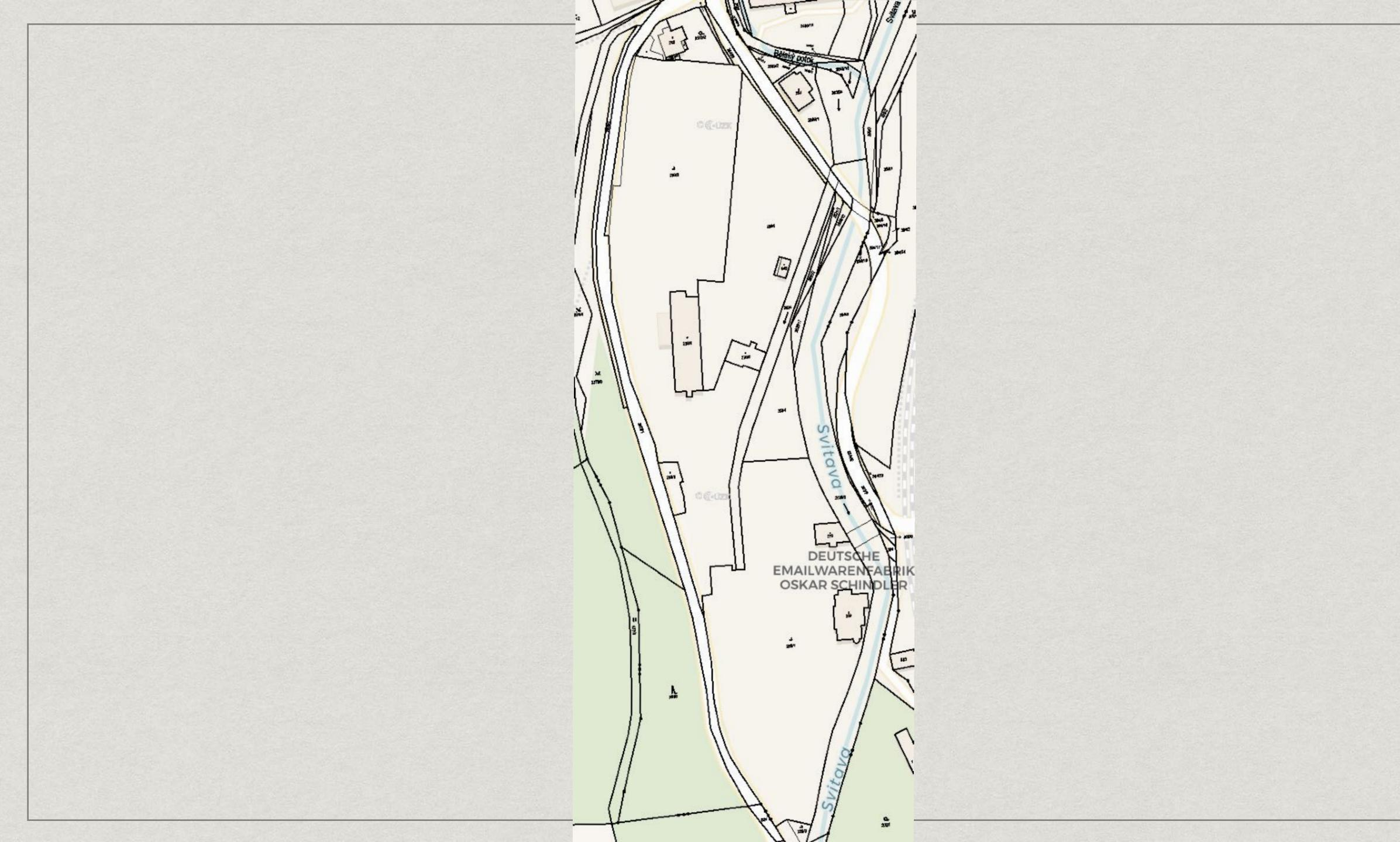














### **CONTACT INFORMATION**

ARKS@ARKSFOUNDATION.ORG

